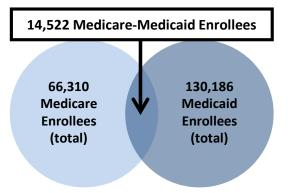
Medicare-Medicaid Enrollee Information State of Alaska, 2009

Figure 1. Total Medicare, Medicaid and Medicare-Medicaid Dually Enrolled Populations: Alaska, 2009

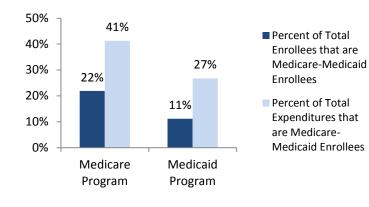


In the State of Alaska, in 2009:

- There were 14,522 persons dually enrolled in Medicare & Medicaid at any given point in time over the year.
 - 22% of Medicare Enrollees were co-enrolled in Medicaid.
 - 11% of Medicaid Enrollees were co-enrolled in Medicare.

* Includes Medicaid-expansion Children's Health Insurance Program (CHIP)

Figure 2. Medicare-Medicaid Enrollees' Percentage of Total Medicare & Medicaid Enrollees and their Relative Share of Program Expenditures: Alaska, 2009

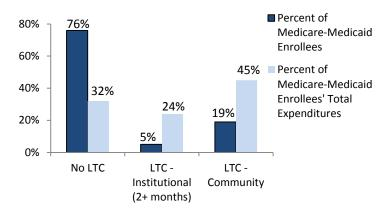


In the State of Alaska, in 2009:

- Medicare-Medicaid enrollees made up 22% of the Medicare population and 41% of Total Medicare expenditures.
- Medicare-Medicaid enrollees made up 11% of State Medicaid enrollees and 27% of Medicaid expenditures.

The following figures are based on data for Fee-For-Service (FFS) enrollees only.

Figure 3. Among Full and Partial Benefit Medicare-Medicaid Enrollees, the Proportion Enrolled in FFS Long-Term Care (LTC), Paid for by Medicare or Medicaid, and their Relative Share of FFS Program Expenditures: Alaska, 2009^



In the State of Alaska, in 2009:

 Community LTC appears to been driving much of the high FFS costs attributable to Medicare-Medicaid enrollees. Specifically, the 5% of Medicare-Medicaid enrollees who resided in a LTC facility paid for by Medicare or Medicaid for two or more months accounted for 24% of total Medicare-Medicaid enrollee FFS expenditures.

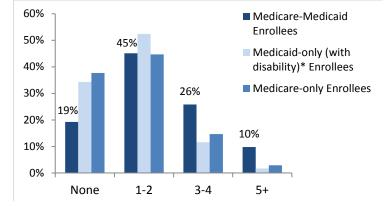


Centers for Medicare & Medicaid Services/Medicare-Medicaid Coordination Office

Data Source for Figures 1-2: 2009 CMS Chronic Condition Warehouse (& Medicare Modernization Act data) Data Source for Figures 3-5: 2009 CMS MMLEADS (Medicare-Medicaid Linked Enrollee Analytic Data Source)

Medicare-Medicaid Enrollee Information State of Alaska, 2009

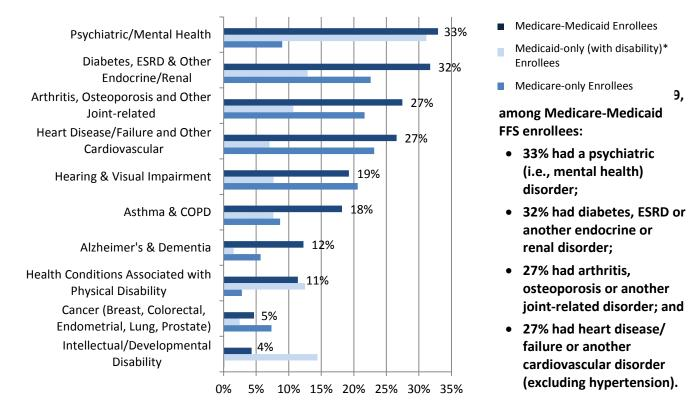




In the State of Alaska, in 2009:

- Out of 24 chronic health conditions studied, 36% of Medicare-Medicaid FFS enrollees had three or more chronic health conditions.
- This compares to 18% of Medicareonly FFS enrollees and 14% of Medicaid-only FFS enrollees (with disability) having had three or more conditions.

Figure 5. Health Condition Categories by Enrollment Type, FFS Enrollees only: Alaska, 2009^



^<u>Note:</u> In the State of Alaska, all Medicare-Medicaid enrollees were included in the analysis for Figures 3-5 because zero percent were enrolled exclusively in Medicare and Medicaid managed care.

*<u>Note:</u> This Medicaid-only comparison group includes only those Medicaid enrollees who qualified for Medicaid based on disability.



Centers for Medicare & Medicaid Services/Medicare-Medicaid Coordination Office Data Source for Figures 1-2: 2009 CMS Chronic Condition Warehouse (& Medicare Modernization Act data) Data Source for Figures 3-5: 2009 CMS MMLEADS (Medicare-Medicaid Linked Enrollee Analytic Data Source)