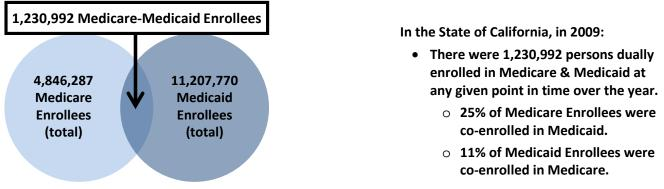
## **Medicare-Medicaid Enrollee Information** State of California, 2009

Figure 1. Total Medicare, Medicaid, and Medicare-Medicaid Dually Enrolled Populations: California, 2009



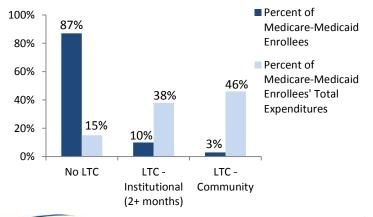
\* Includes Medicaid-expansion Children's Health Insurance Program (CHIP)

**Relative Share of Program Expenditures: California, 2009** 

Figure 2. Medicare-Medicaid Enrollees' Percentage of Total Medicare & Medicaid Enrollees and their

The following figures are based on data for Fee-For-Service (FFS) enrollees only.

Figure 3. Among Full and Partial Benefit Medicare-Medicaid Enrollees, the Proportion Enrolled in FFS Long-Term Care (LTC), Paid for by Medicare or Medicaid, and their Relative Share of FFS Program Expenditures: California, 2009^



In the State of California, in 2009:

• Community LTC appears to have been driving much of the high FFS costs attributable to Medicare-Medicaid enrollees. Specifically, the 3% of Medicare-Medicaid enrollees who used Community LTC accounted for 46% of total Medicare-Medicaid enrollee FFS expenditures.



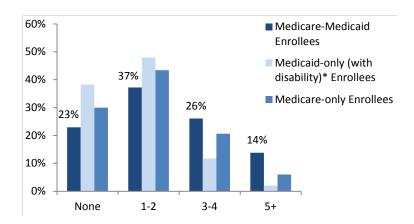
Centers for Medicare & Medicaid Services/Medicare-Medicaid Coordination Office

CMS Data Source for Figures 1-2: 2009 CMS Chronic Condition Warehouse (& Medicare Modernization Act data) Data Source for Figures 3-5: 2009 CMS MMLEADS (Medicare-Medicaid Linked Enrollee Analytic Data Source)

<sup>50%</sup> Percent of Total In the State of California, in 2009: 39% Enrollees that are 40% 34% Medicare-Medicaid Medicare-Medicaid enrollees made Enrollees up 25% of the Medicare population 25% 30% and 39% of Total Medicare Percent of Total 20% Expenditures that expenditures. 11% are Medicare-10% Medicare-Medicaid enrollees made Medicaid Enrollees up 11% of State Medicaid enrollees 0% and 34% of Medicaid expenditures. Medicare Medicaid Program Program

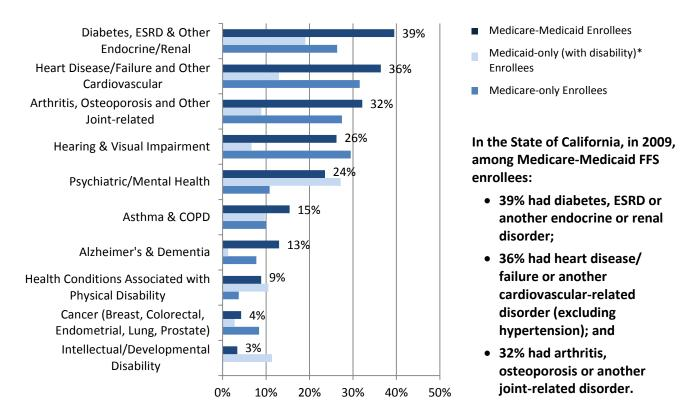
## Medicare-Medicaid Enrollee Information State of California, 2009

Figure 4. Number of Chronic Conditions by Enrollment Type, FFS Enrollees only: California, 2009^



In the State of California, in 2009:

- Out of 24 chronic health conditions studied, 40% of Medicare-Medicaid FFS enrollees had three or more chronic health conditions.
- This compares to 27% of Medicareonly FFS enrollees and 14% of Medicaid-only FFS enrollees (with disability) having three or more conditions.



## Figure 5. Health Condition Categories by Enrollment Type, FFS Enrollees only: California, 2009^

^<u>Note:</u> These analyses were performed using FFS data and therefore may or may not be relevant to the entire State's total FFS and managed care enrolled Medicare-Medicaid population. On average, 8% of all Medicare-Medicaid enrollees in the State of California were enrolled exclusively in managed care.

\*<u>Note:</u> This Medicaid-only comparison group includes only those Medicaid enrollees who qualified for Medicaid based on disability.

**Centers for Medicare & Medicaid Services/Medicare-Medicaid Coordination Office** Data Source for Figures 1-2: 2009 CMS Chronic Condition Warehouse (& Medicare Modernization Act data) Data Source for Figures 3-5: 2009 CMS MMLEADS (Medicare-Medicaid Linked Enrollee Analytic Data Source)