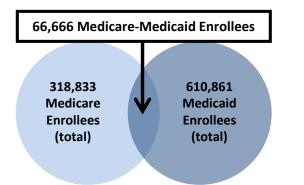
## **Medicare-Medicaid Enrollee Information** State of New Mexico, 2009

Figure 1. Total Medicare, Medicaid, and Medicare-Medicaid Dually Enrolled Populations: New Mexico, 2009

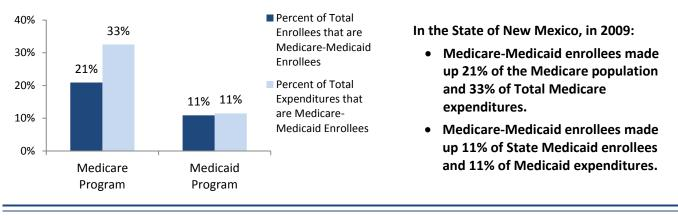


In the State of New Mexico, in 2009:

- There were 66,666 persons dually enrolled in Medicare & Medicaid at any given point in time over the year..
  - 21% of Medicare Enrollees were co-enrolled in Medicaid.
  - 11% of Medicaid Enrollees were co-enrolled in Medicare.

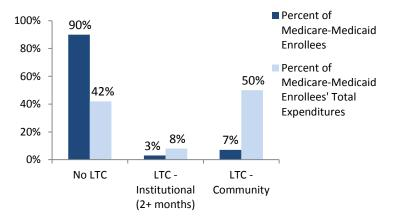
\* Includes Medicaid-expansion Children's Health Insurance Program (CHIP)

Figure 2. Medicare-Medicaid Enrollees' Percentage of Total Medicare & Medicaid Enrollees and their **Relative Share of Program Expenditures: New Mexico, 2009** 



The following figures are based on data for Fee-For-Service (FFS) enrollees only.

Figure 3. Among Full and Partial Benefit Medicare-Medicaid Enrollees, the Proportion Enrolled in FFS Long-Term Care (LTC), Paid for by Medicare or Medicaid, and their Relative Share of FFS Program Expenditures: New Mexico, 2009^



In the State of New Mexico, in 2009:

• Community-based LTC appears to have been driving much of the high FFS costs attributable to Medicare-Medicaid enrollees. Specifically, the 7% of Medicare-Medicaid enrollees who used Community LTC accounted for 50% of total Medicare-Medicaid enrollee FFS expenditures.

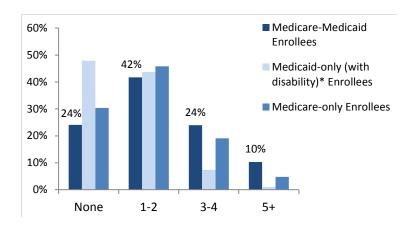


Centers for Medicare & Medicaid Services/Medicare-Medicaid Coordination Office

CMS Data Source for Figures 1-2: 2009 CMS Chronic Condition Warehouse (& Medicare Modernization Act data) Data Source for Figures 3-5: 2009 CMS MMLEADS (Medicare-Medicaid Linked Enrollee Analytic Data Source)

## Medicare-Medicaid Enrollee Information State of New Mexico, 2009

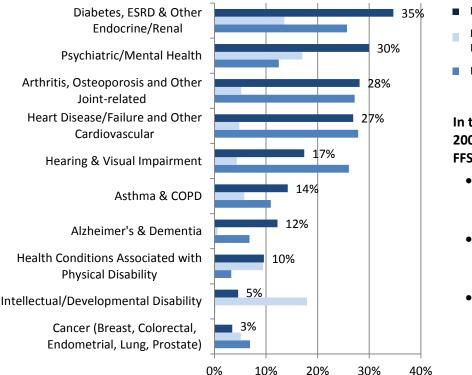
Figure 4. Number of Chronic Conditions by Enrollment Type, FFS Enrollees only: New Mexico, 2009^



In the State of New Mexico, in 2009:

- Out of 24 chronic health conditions studied, 34% of Medicare-Medicaid FFS enrollees had three or more chronic health conditions.
- This compares to 24% of Medicareonly FFS enrollees and 8% of Medicaid-only FFS enrollees (with disability) having three or more conditions.

## Figure 5. Health Condition Categories by Enrollment Type, FFS Enrollees only: New Mexico, 2009^



- Medicare-Medicaid Enrollees
- Medicaid-only (with disability)\*
  Enrollees
- Medicare-only Enrollees

In the State of New Mexico, in 2009, among Medicare-Medicaid FFS enrollees:

- 35% had diabetes, ESRD or another endocrine or renal disorder;
- 30% had a psychiatric (i.e., mental health) disorder; and
- 28% had arthritis, osteoporosis or another joint-related disorder.

^<u>Note</u>: These analyses were performed using FFS data and therefore may or may not be relevant to the entire State's total FFS and managed care enrolled Medicare-Medicaid population. On average, 16% of all Medicare-Medicaid enrollees in the State of New Mexico were enrolled exclusively in managed care.

\*<u>Note:</u> This Medicaid-only comparison group includes only those Medicaid enrollees who qualified for Medicaid based on disability.

Centers for Medicare & Medicaid Services/Medicare-Medicaid Coordination Office Data Source for Figures 1-2: 2009 CMS Chronic Condition Warehouse (& Medicare Modernization Act data) Data Source for Figures 3-5: 2009 CMS MMLEADS (Medicare-Medicaid Linked Enrollee Analytic Data Source)