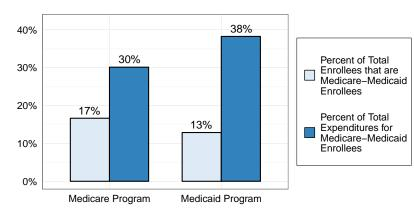
Medicare–Medicaid Enrollees **Medicare-Medicaid Expenditures** (141,327) (\$5.423 B) Medicare Medicaid Medicare Medicaid Enrollees Enrollees xpenditure xpenditure (849,180) (1.098 M) (\$7.713 B) (\$8.106 B)

Figure 1. Total Medicare, Medicaid, and Medicare-Medicaid Dually Enrolled Populations¹





In the State of Minnesota, in 2011:

- Medicare-Medicaid Enrollees made up 17% of the Medicare population and 30% of total Medicare expenditures.
- Medicare-Medicaid Enrollees made up 13% of Medicaid enrollees and 38% of Medicaid expenditures.

Table 1A. Per-Member Per-Month (PMPM) Medicare Expenditures by Service Settings, Duals vs. Medicare-Only, Fee-for-Service (FFS) Enrollees

Service Setting	Full Duals	Partial Duals	QMB-Only	Medicare-Only
Inpatient Hospital	\$416	\$198	\$270	\$236
Outpatient	\$463	\$260	\$316	\$316
Psychiatric Hospital	\$37	\$9	\$23	\$4
Skilled Nursing Facility	\$80	\$32	\$38	\$69
Home Health	\$18	\$11	\$13	\$17

Table 1B. PMPM Medicaid Expenditures by Service Settings, Duals vs. Medicaid-Only with Disability², FFS Enrollees³

Service Setting	Full Duals	Partial Duals	QMB-Only	Medicaid-Only with Disability
Inpatient hospital non-LTSS	\$33	N/A	\$15	\$305
Outpatient hospital non-LTSS	\$301	N/A	\$64	\$617
Mental Health Support Facilities	\$154	N/A	\$0	\$66
Nursing Facilities	\$248	N/A	\$4	\$62
Home Health	\$46	N/A	\$4	\$60



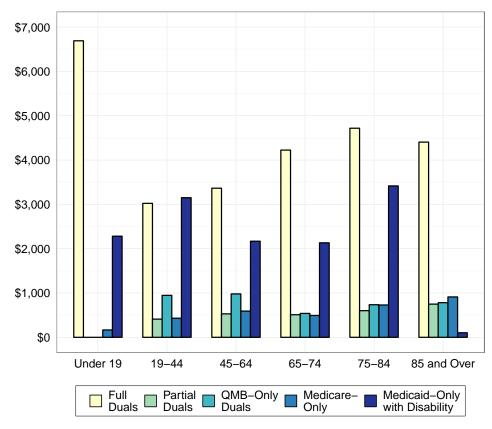
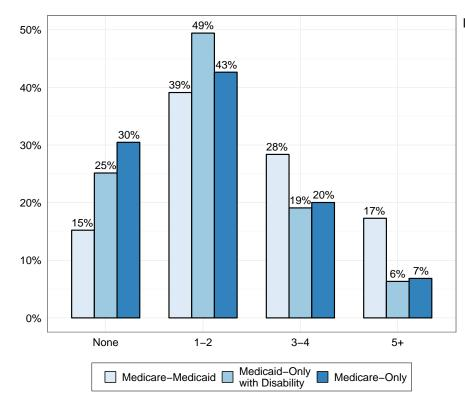


Figure 3. PMPM Medicare and Medicaid Expenditures by Age Group, FFS Enrollees²

In the State of Minnesota, in 2011:

- PMPM Medicare and Medicaid expenditures for the full, partial, and QMB-Only dual 45-64 cohorts are \$3,364, \$529, and \$979.
- This compares to \$4,717, \$601, and \$735 for the full, partial, and QMB-Only dual 75-84 cohorts.
- The full, partial, and QMB-Only dual under 19 cohorts have 26, 0, and 0 enrollees, respectively. The Medicare-Only under 19 cohort has less than 11 enrollees, and the Medicaid-Only with Disability under 19 cohort has 21,196 enrollees.

Figure 4. Number of Chronic Conditions⁵ By Enrollment Type, FFS Enrollees²

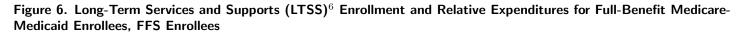


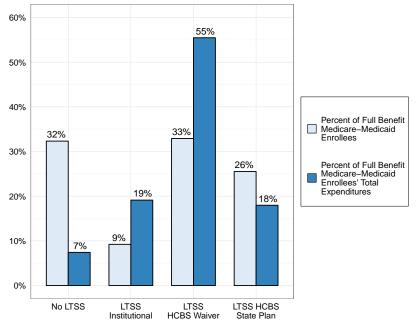
- In the State of Minnesota, in 2011:
 - Out of 24 chronic health conditions studied, 46% of Medicare-Medicaid FFS enrollees had three or more chronic health conditions.
 - This compares to 27% of Medicare-Only FFS enrollees and 25% of Medicaid-Only with Disability FFS enrollees having three or more conditions.



31% Medicare-Medicaid Diabetes, ESRD, & 16% Other Endocrine/Renal 27% Medicaid-Only with Disability 20% Heart Disease/Failure 6% & Other Cardiovascular 26% Medicare-Only 53% 41% Psychiatric/Mental Health 16% In the State of Minnesota, in 2011, among Medicare-Medicaid FFS en-23% Arthritis, Osteoporosis & Other Joint-related 9% rollees: 26% • 53% had a psychiatric (i.e., 18% Hearing & Visual Impairment 7% mental health) disorder; 29% • 31% had diabetes, ESRD, or 17% Asthma & COPD 12% another endocrine or renal 9% disorder; and 11% Alzheimer's & Dementia 2% • 23% had arthritis, osteoporosis 8% or another joint-related disorder. 16% Health Conditions Associated 16% with Physical Disability 3% 4% Cancer (Breast, Colorectal, Endometrial, Lung, Prostate) 2% 9% 12% Intellectual/Developmental Disability 21% 0% 0% 10% 20% 30% 40% 50% 60%

Figure 5. Health Condition Categories⁵ by Enrollment Type, FFS Enrollees²





In the State of Minnesota, in 2011:

 Institutional LTSS appears to have been driving much of the high FFS costs attributable to full benefit Medicare-Medicaid enrollees. Specifically, the 9% of Medicare-Medicaid enrollees who received institutional LTSS services accounted for 19% of total Medicare-Medicaid FFS enrollee expenditures.



In the State of Minnesota, in 2011: 100% • Medicaid-Only with Disability Enrollees more commonly have Medicaid FFS cov-80% erage. 93% of Medicaid-Only with Dis-Percent of Total ability months are FFS, while only 58% of Months that are Fee-for-Service Medicare-Medicaid months are FFS. 60% Percent of Total • Medicare-Medicaid Enrollees more commonly 50% Months that are Comprehensive Managed Care have Medicare FFS coverage. 62% of Dual Medicare months are FFS, while 50% of 40% Percent of Total Medicare-Only months are FFS. Months that are Limited Managed Care 20% 0% Medicare-Only Enrollee Medicare Medicare-Medicaid-Only Medicaid Medicaid with Disability Enrollee Medicare Program Enrollee Enrollee Medicaid Program

Figure 7. Medicare and Medicaid Percentage Enrollment in FFS and Managed Care $(MC)^{2,7}$

Dual eligibility is defined using the Medicare Modernization Act (MMA) State File of Dual Eligibles. Medicare FFS payment and utilization come from the Common Working File (CWF). Medicare enrollment and demographics come from the Common Medicare Environment (CME) and Enrollment Database (EDB). Part C payment, Part C coverage, Part D premiums, and Part D coverage come the Medicare Advantage and Prescription Drug Plan System (MARx). Part D payment information comes from the Drug Data Processing System (DDPS). Medicaid payment, utilization, enrollment, and demographics come from Medicaid and CHIP Statistical Information System (MSIS).

Annual Medicare-Medicaid figures present all expenditures attributed to dual enrollees during the year, including months of non-dual eligibility. PMPM Medicare-Medicaid figures present only expenditures from months of dual eligibility. For the purposes of this analysis, enrollment was defined using the guidelines below:

Medicare-Medicaid Enrollees (Dual Eligibles): Beneficiaries who were dual at any point during the year, where enrollees must have at least one month of dual enrollment, one month of Medicare enrollment, and one month of Medicaid enrollment. Full, partial, and QMB-Only status is determined by the most recent month of dual eligibility.

Medicare-Only and Medicaid-Only Enrollees with Disability: Beneficiaries who were never dual enrolled during the year.

¹ Diagrams in Figure 1 include Medicaid expansion Children's Health Insurance Program (CHIP).

² Medicaid-Only beneficiaries with Disability are beneficiaries who are eligible for Medicaid due to blindness or disability (Maintenance Assistance Status/Basis of Eligibility value 12, 22, 32, 42, and 52) or enrolled due to Breast and Cervical Cancer Act (value 3A).

³ Medicaid utilization for partial benefit Medicare-Medicaid enrollees is not presented, as Medicaid only covers Medicare premiums. Medicaid covers Medicare coinsurance and deductibles for QMB-Only benefit Medicare-Medicaid enrollees.

⁴ Mental Health Support Facilities include the following: Intermediate Care Facilities (ICF) for People with Intellectual Disabilities, mental hospitals for the aged, and inpatient psychiatric facilities for patients under age 21.

 5 Table A below illustrates the Chronic Condition aggregations used in Figures 4 and 5.



Tabl	Table A: Chronic Condition Aggregation Groups				
Chronic Conditions	Figure 5 Conditions	Figure 6 Conditions			
Alzheimer's Disease and Related Disorders or Senile Dementia	Alzheimer's & Dementia	Alzheimer's & Dementia			
Chronic Kidney Disease	Chronic Kidney Disease	Diabetes, ESRD, & Other Endocrine/Renal			
Diabetes	Diabetes	Diabetes, ESRD, & Other Endocrine/Renal			
Anxiety Disorders	Anxiety Disorders	Psychiatric/Mental Health			
Bipolar Disorder	Bipolar Disorder	Psychiatric/Mental Health			
Depressive Disorders	Depressive Disorders	Psychiatric/Mental Health			
Personality Disorders	Personality Disorders	Psychiatric/Mental Health			
Schizophrenia	Schizophrenia	Psychiatric/Mental Health			
Osteoporosis	Osteoporosis	Arthritis, Osteoporosis and Other Joint-related			
Rheumatoid Arthritis/Osteoarthritis	Rheumatoid Arthritis/Osteoarthritis	Arthritis, Osteoporosis and Other Joint-related			
Chronic Obstructive Pulmonary Disease and Bronchiectasis; Asthma	Asthma & COPD	Asthma & COPD			
Blindness and Visual Impairment; Glaucoma; Cataract	Visual Impairment	Hearing & Visual Impairment			
Deafness and Hearing Impairment	Deafness and Hearing Impairment	Hearing & Visual Impairment			
Autism Spectrum Disorders; Intellectual Disabilities and Related Conditions; Learning Disabilities; Other Developmental Delays	Intellectual/Developmental Disability	Intellectual/Developmental Disability			
Cerebral Palsy	Cerebral Palsy	Health Conditions Associated with Physical Disability			
Cystic Fibrosis and Other Metabolic Developmental Disorders	Cystic Fibrosis and Other Metabolic Developmental Disorders	Health Conditions Associated with Physical Disability			
Epilepsy	Epilepsy	Health Conditions Associated with Physical Disability			
Multiple Sclerosis and Transverse Myelitis	Multiple Sclerosis and Transverse Myelitis	Health Conditions Associated with Physical Disability			
Muscular Dystrophy	Muscular Dystrophy	Health Conditions Associated with Physical Disability			
Mobility Impairments; Spinal Cord Injury; Traumatic Brain Injury and Nonpsychotic Mental Disorders due to Brain Damage	Mobility Impairments	Health Conditions Associated with Physical Disability			
Spina Bifida and Other Congenital	Spina Bifida and Other Congenital	Health Conditions Associated with			
Anomalies of the Nervous System	Anomalies of the Nervous System	Physical Disability			
Ischemic Heart Disease; Acute Myocardial Infarction; Heart Failure	Heart Disease/Failure	Heart Disease/Failure & Other Cardiovascular			
Stroke/Transient Ischemic Attack	Stroke/Transient Ischemic Attack	Heart Disease/Failure & Other Cardiovascular			
Lung Cancer; Breast Cancer; Colorectal Cancer; Endometrial Cancer; Prostate Cancer	Cancer (Breast, Colorectal, Endometrial, Lung, Prostate)	Cancer (Breast, Colorectal, Endometrial, Lung, Prostate)			

Table A: Chronic Condition Aggregation Groups

⁶ A beneficiary is classified as LTSS Institutional if a Medicaid Nursing Facility day, Medicaid Mental Hospital Service for the Aged day, Medicaid Inpatient Psychiatric Facility for Individuals under Age 21 day, or Medicaid ICF for People with Intellectual Disabilities day is observed. A beneficiary is classified as LTSS HCBS Waiver if a Medicaid HCBS waiver claim is observed and the beneficiary is not already classified as LTSS Institutional. A beneficiary is classified as LTSS State Plan if a Medicaid Home Health or Medicaid Personal Care Services service is observed and the beneficiary is not already classified as LTSS Institutional or LTSS HCBS Waiver.

⁷ Medicaid Comprehensive MC is defined by enrollment in a Program for All-Inclusive Care for the Elderly (PACE) or a medical MC plan (e.g. HMO). Medicaid Limited MC is defined by enrollment in a dental, behavioral, prenatal, long-term care, primary care case management, or other MC plan for AL, CA, FL, and WI, and not also enrolled in a Comprehensive MC plan. If Medicaid plan type does not indicate Comprehensive or Limited MC, enrollment is classified as FFS.

