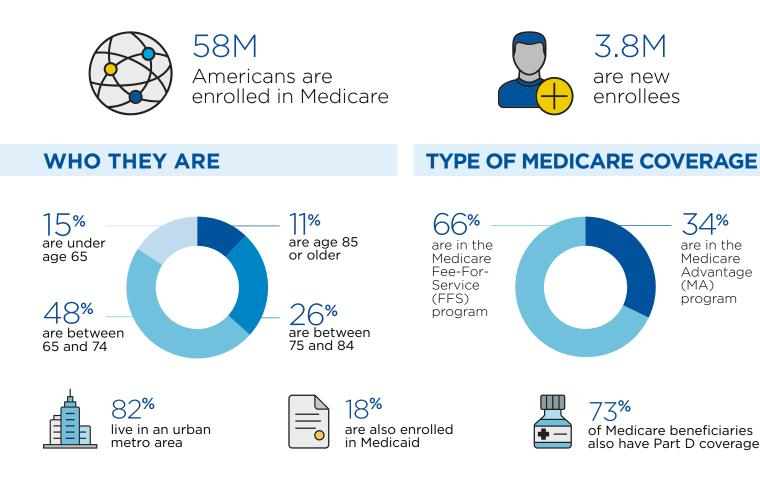
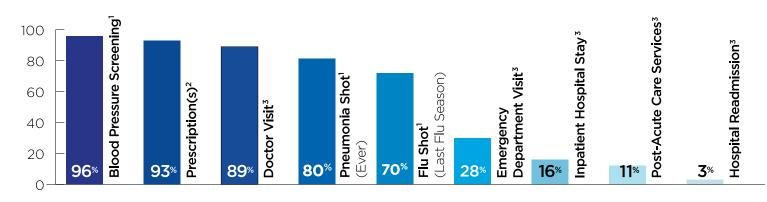


## Medicare Beneficiaries

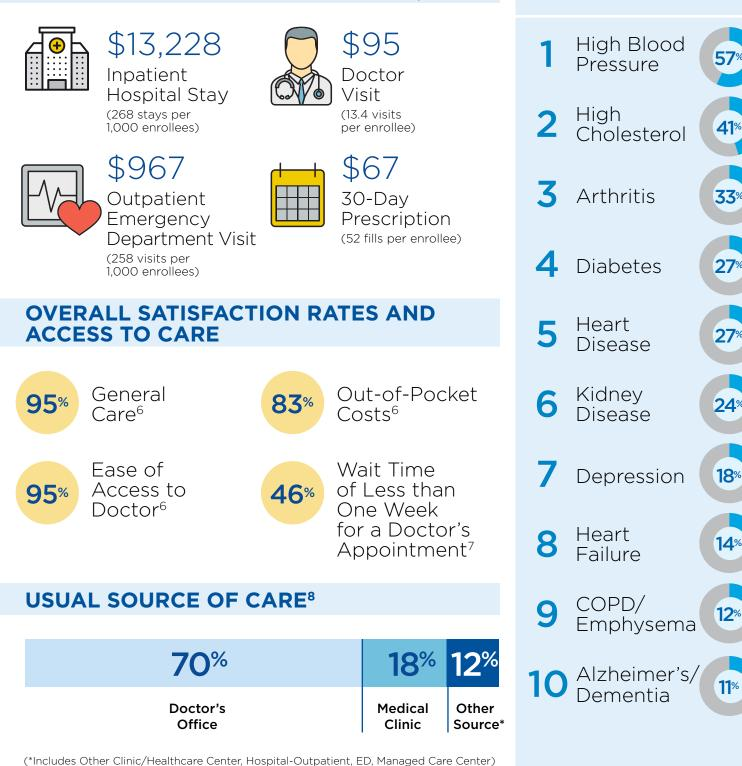
## WHO'S COVERED BY MEDICARE - 2017:



## **USE OF MEDICARE SERVICES**



## AVERAGE TOTAL PAYMENTS (MEDICARE PAYMENTS + BENEFICIARY COST SHARE)<sup>4</sup>



- 1 Based on the Medicare Current Beneficiary Survey data. The percentage reported for flu shot refers to the 2017 18 flu season
- 2 Based on Part D Enrollment and Utilization
- 3 Based on Fee-For-Service Enrollment and Utilization
- 4 Based on Medicare Payments and Beneficiary Cost Share for Fee-For-Service Beneficiaries with Utilization
- 5 Based on Fee-For-Service beneficiaries
- 6 Excludes beneficiaries who reported "No Experience"
- 7 Among beneficiaries who reported an appointment (that was not a standing appointment) with a doctor within the past year

**TOP 10 CHRONIC** 

**CONDITIONS<sup>5</sup>** 

8 Among beneficiaries who reported having a usual source of care