



Model Year 3

Model Overview Open Forum

Welcome to today's webinar.

We will begin promptly at 2:00 PM EST.

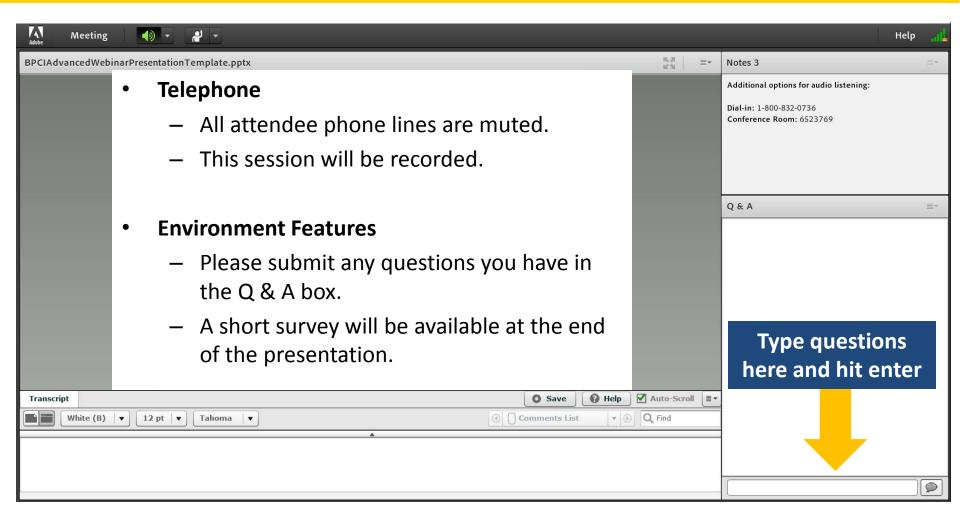
Please note that for optimal viewing, it is best not to use VPN. Instead, we suggest connecting directly to the Internet. Please disable your pop-up blockers in order to view the content in its entirety.

This event is being streamed. It is recommended that you listen via your computer speakers. Additional options for audio listening:

Dial-in: 800-832-0736 Conference Room: 6523769

Note: All attendee phone lines are muted to prevent audio feedback.

Tips for a Successful Event







BPCI Advanced Model Overview Open Forum May 15, 2019

Brian Footer, MPA

BPCI Advanced Learning System Team Deloitte Consulting, LLP

Sacha Wolf, MS

Public Health Analyst CMS Innovation Center Julia Byram

Public Health Analyst CMS Innovation Center



- Background
- Application Roadmap for Model Year 3
 - Application Window
 - Review Window
 - Decision Window
- Participant's submitted questions
 - Before Getting Started
 - Accessing the Portal
 - Filling Out an Application or Template
 - After Submitting an Application or Template
 - Model Year 3

Background

- CMS Collected questions from three sources:
 - Submissions through event registration
 - Emails to the BPCI Advanced inbox
 - Posts on BPCI Advanced Connect
- CMS plans to create new and expand existing materials using information from today's event
 - Visit the BPCI Advanced homepage: <u>https://innovation.cms.gov/initiatives/bpci-advanced</u>
 - Look for emails from <u>BPCIAdvanced@cms.hhs.gov</u>

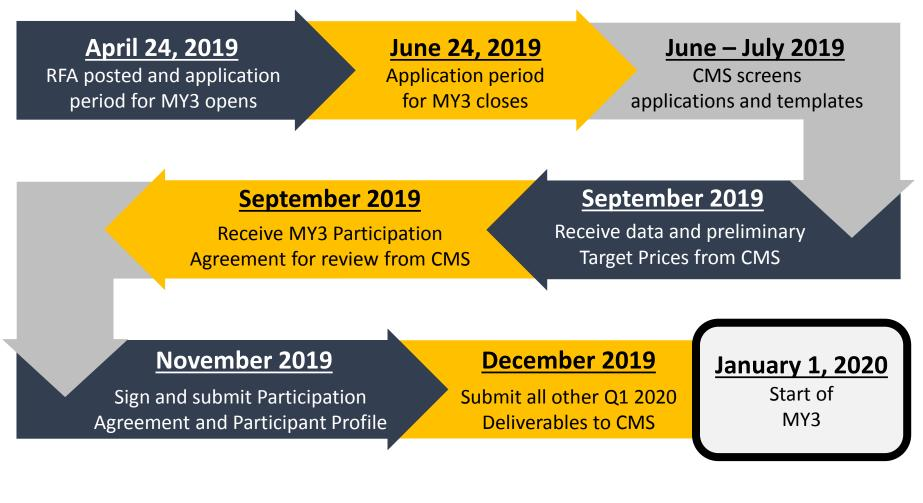


- At this time, CMS is unable to provide updates on policy or methodology decisions regarding:
 - Model Overlap
 - Quality Measures
 - Pricing



If you are unsure about applying, it is our recommendation to submit an application by June 24, 2019. The application is not a legally binding document that commits you to participate in BPCI Advanced in Model Year 3.

Application Roadmap for Model Year 3 (MY3)



Application Window





Who needs to take action?

Those interested in:


- Submitting new applications to enter the model
- Adding Episode Initiators (EIs)
- Restructuring Els

No action is required at this time for current Participants who wish to continue participating in their current state.

Additional Resources



- Applicant Resources:
 - Applicant Guide MY3
 - Application Template MY3
 - Application Attachment Participating Organization Template MY3
 - Application Portal Walkthrough MY3
 - $\circ\,$ And more
- Participants Resources:
 - Participant Guide MY3
 - El Addition Template MY3
 - El Restructure Template MY3
 - Adding or Restructuring EIs Walkthrough MY3



 $\circ\,$ And more

Review Window



<u> June – July 2019</u>

CMS screens applications and templates

September 2019

Receive MY3 Participation Agreement for review from CMS

September 2019

Receive data and preliminary Target Prices from CMS

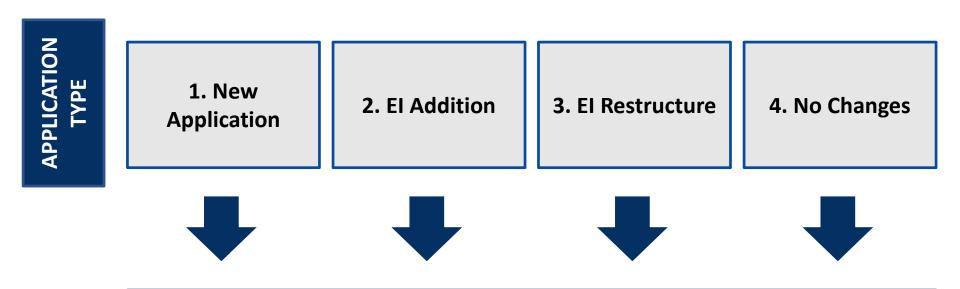
Who will receive materials from CMS?

Everyone will receive materials in September, including those that:

- Submitted new application to enter the model
- Submitted the EI Addition Template
- Submitted the EI Restructure Template
- Took no action and wish to continue participating in their current state

Materials for Review in September





MATERIALS RECEIVED

- Baseline claims data from October 1, 2015 September 30, 2018
- Preliminary Target Prices for all episodes where there was sufficient volume of data in the baseline period
- Participation Agreement for Model Year 3

Decision Window





Who needs to take action?

New Applicants and current Participants who wish to participate in BPCI Advanced for Model Year 3, will be required to submit:

- A Participation Agreement for Model Year 3
- A Participant Profile
- A Participant Data Request and Attestation Form (DRA)
- Model deliverables for Q1 2020

Q1 2020 Deliverables Due in December




Participants will submit three deliverables:

- 1. Care Redesign Plan (CRP)
- 2. Quality Payment Program (QPP) List
- 3. Financial Arrangement List (FAL), if applicable



Questions and Answers

- 1. Before Getting Started
- 2. Accessing the Portal
- 3. Filling Out an Application or Template
- After Submitting an Application or Template
- 5. Model Year 3



We are currently participating in BPCI Advanced as a Downstream Episode Initiator. How do we switch Convener Participants for Model Year 3?

If I am a current participant in BPCI Advanced and do not want to make any changes to my EIs and Clinical Episodes, is there any action I have to take before June 24, 2019?

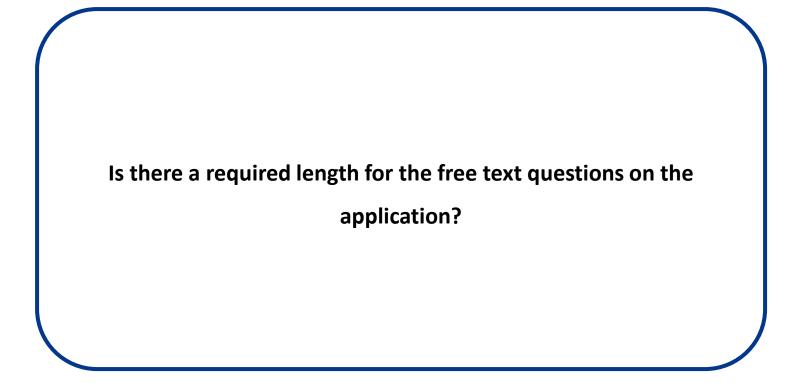
We are new to BPCI Advanced and are unsure if we want to apply as a Convener Participant or as a Non-Convener Participant. Do we have the ability to submit both types of applications?

We were in BPCI Advanced but dropped out of all our Clinical Episodes. Do we have to complete a whole new application to gain access to data for future evaluation?

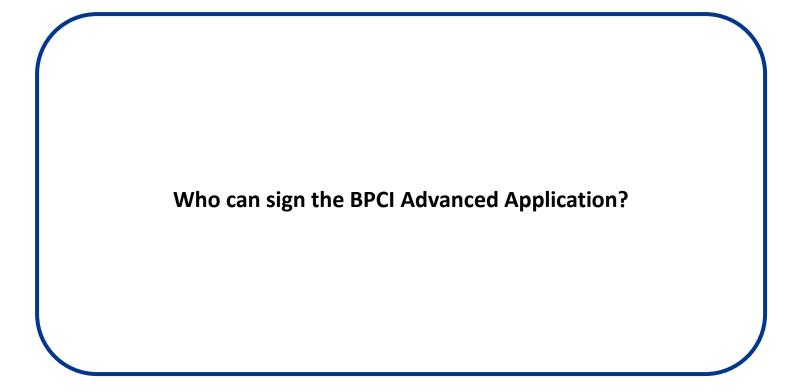
We are a Physician Group Practice that recently applied for a new Tax Identification Number. Can we submit an application even if all our providers have not started billing under the new TIN?

As a Physician Group Practice, are we able to choose the hospitals that we participate with or do we have to participate with all hospitals within our practice area?

I've registered for the BPCI Advanced Application Portal but when I try to log in, my username is not recognized. Who do I contact to get this resolved?









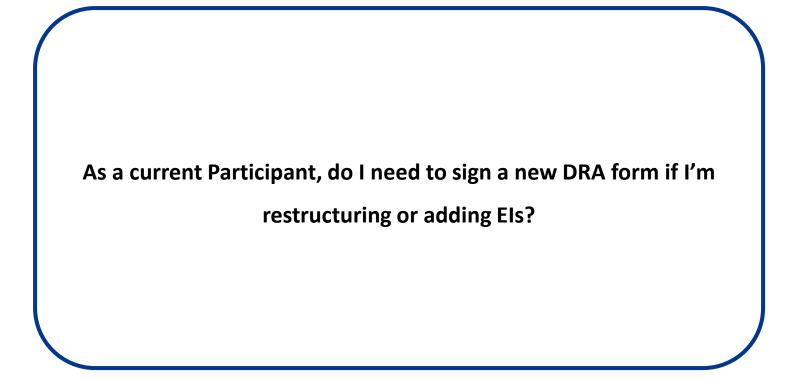
Addition Templates that I can submit?

We applied to BPCI Advanced during the first application period and plan to apply again during this application period. Can you let us know what questions have changed between the previous application and the current one?

Can an EI be listed on multiple EI Addition Templates (with multiple Bundled Payment Identifiers [BPIDs]), understanding that they will ultimately be listed on only one Participant Profile? Or, are EI Addition Templates considered as an equivalent of the Participant Profile?

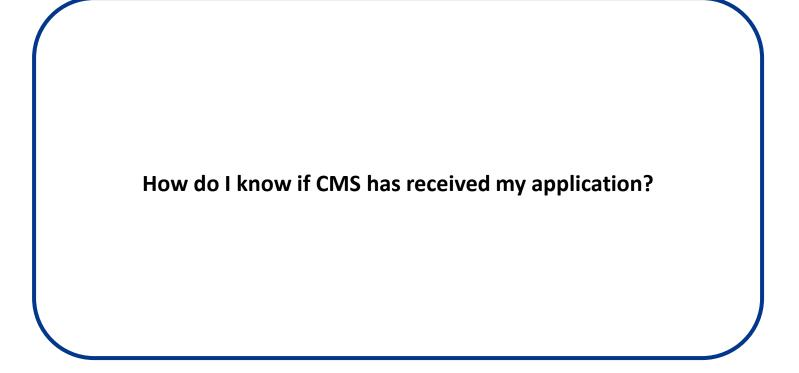
The application information for existing participants states, "A current Participant cannot submit both an El Addition Template and an El Restructure Template under the same BPID." Does this statement refer to the parent BPID of the Convener or the Downstream Episode Initiator BPID?

In the Quality Assurance section of the Application, there is a question about Sanctions, Investigations, etc. We are applying as a Convener Participant with multiple Downstream Episode Initiators. Is there a way to mass upload our responses for this question or do we need to input each sanction, investigation in separately?





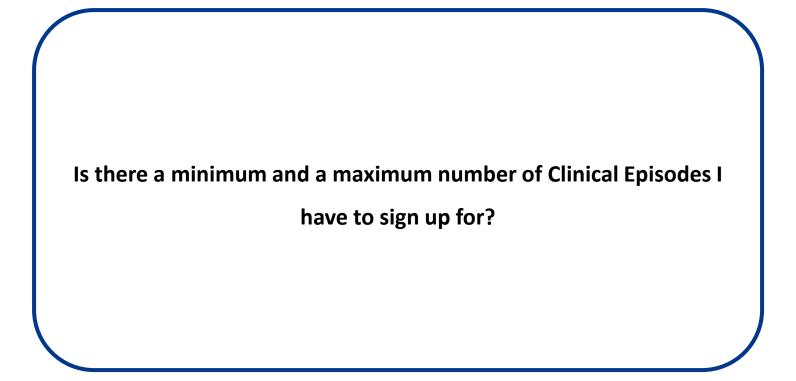
On the Participating Organizations attachment and El Addition Template there are fields for a physician first name, last name, and National Provider Identifier (NPI). Do we need to list all the physicians in the Physician Group Practice El or just one physician?



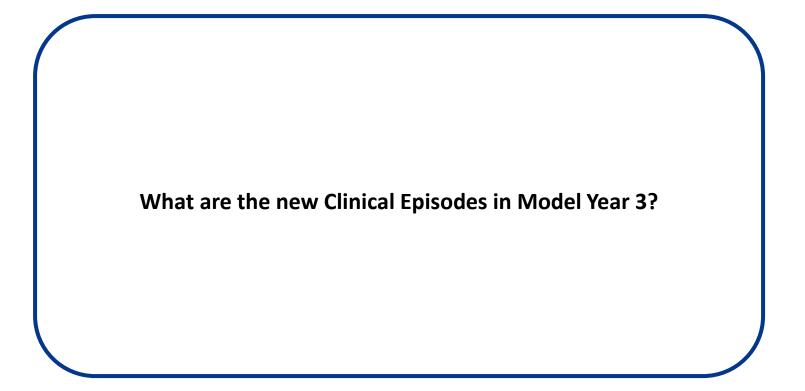
I submitted an application and realized I need to change my response for a question. How do I edit a submitted application?

What happens to my application after June 24, 2019? Will I be able to access the Application Portal after the application window closes?

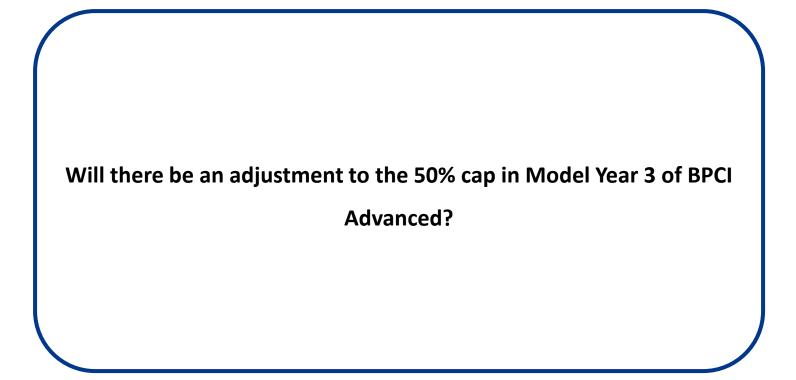
During the 2018 application cycle, applicants received historical claims data from 2014 to 2016. What is the year range for the historical data provided in this application cycle?







Model Year 3



Model Year 3

We understand that currently CMS does not intend to have additional enrollment periods for future model years. That said, could you please clarify whether or not Participants will be able to drop EIs or Clinical Episodes from the Model in future model years?

Additional Questions

If you have additional questions:

- Visit BPCI Advanced homepage at <u>https://innovation.cms.gov/initiatives/bpci-advanced</u>
- email the BPCI Advanced Model team at <u>BPCIAdvanced@cms.hhs.gov</u>



Please complete the short eight-question survey that appears at the end of today's event. <u>https://deloittesurvey.deloitte.com/Community/</u> <u>se.ashx?s=3FC11B262C2018FD</u>